

CAD IT Corporate Roadshow

London, 8th - 9th - 10th May 2007



Overview of the Group

Financial results

Strategies

Press Releases and News

Attachment

Overview of the Group

When

Founded in **1977** by four banking and financial experts who still run the company

Public trading company listed on the Milan Stock Exchange (STAR) since 2000.

Where

Headquarters in **Verona**, subsidiaries and associated companies throughout Italy (Milan, Trento, Mantua, Padua, Bologna, Florence, Prato, Rome).



Supplier of home produced **software** packages (IP, patents owned by CAD IT) and **consulting services** to banks, P.A., insurances and manufacturing companies.

Leader in the Italian software Market (share > 80%) for the financial sector.

the financial sec

- 623 staff (as at 31/12/2006)
- · Continuous training
- Partnerships

What

How

Shareholders

The **four founder families** control **60%** of the capital through equal stakes

There isn't a syndicate agreement between the families shareholders

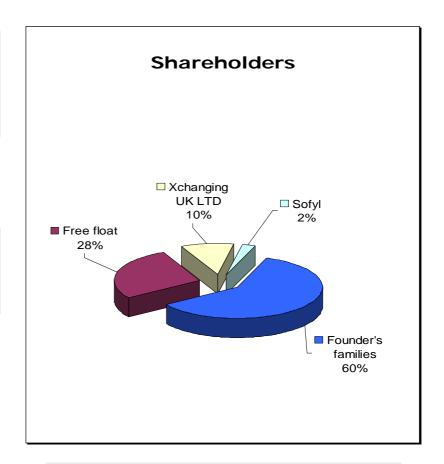
The free float is 28%

Xchanging

(that controls **10%** of the capital) is leader in the offering of Global Business Process Outsourcing services

Sofyl

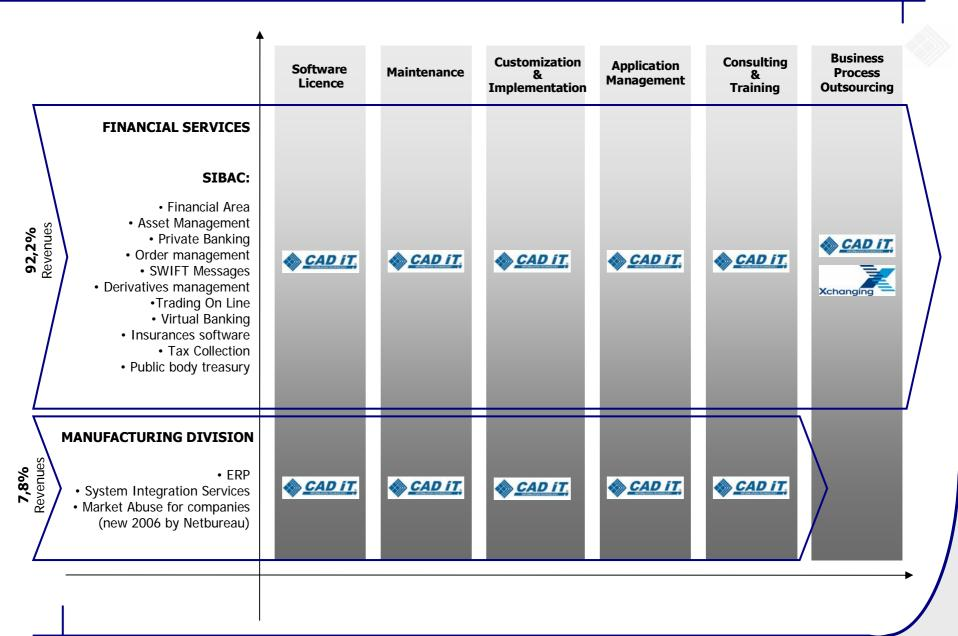
(2% of the capital) is a company controlled by the management of CAD IT



Corporate governance: CAD IT adheres to the Code of Conduct established for companies quoted on the Stock Exchange



CAD IT presence...





5

The Partners

Technology Partners





















Business Partners







Strategic Partners







Index

Overview of the Group

Financial results

Strategies

Press Releases and News

Attachment



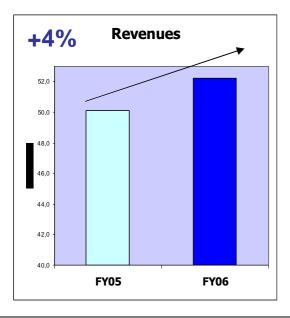
Financial results FY06/FY05

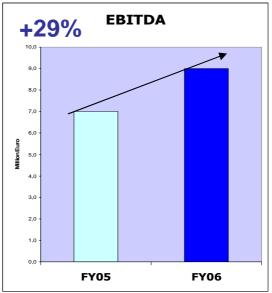
Consolidatet Profit and Loss Account	FY2006	%	FY2005	%	Change	Δ
Income from sales and services	47,669	91.2%	44,889	89.5%	2,780	6.2%
Production value	52,243	100.0%	50,142	100.0%	2,101	4.2%
Costs for raw materials, subsidiaries etc. Service costs Other operational costs	(1,223) (8,923) (1,035)	(2.3%) (17.1%) (2.0%)	(0,984) (8,807) (1,055)	(2.0%) (17.6%) (2.1%)	(0,239) (0,116) 0,020	24.3% 1.3% (1.9%)
Added value	41,062	78.6%	39,295	78.4%	1,766	4.5%
Labour costs Other administrative expenses	(29,670) (2,350)	(56.8%) (4.5%)	(29,998) (2,280)	(59.8%) (4.5%)	0,328 (0,070)	(1.1%) 3.1%
Gross operational result (EBITDA)	9,042	17.3%	7,017	14.0%	2,024	28.9%
Amortizations and Depreciation	(1,663)	(3.2%)	(1,512)	(3.0%)	(0,151)	10.0%
Operational result (EBIT)	7,379	14.1%	5,506	11.0%	1,873	34.0%
Financial receipts (charges)	0,157	(0.3%)	0,227	(0.5%)	(0,070)	(30.8%)
Ordinary result	7,536	14.4%	5,733	11.4%	1,803	31.5%
Revaluations and depreciations	0,027	0.1%	(0,224)	(0.4%)	0,251	(112.0%)
Pre-tax and pre-third party share result	7,563	14.5%	5,509	11.0%	2,055	37.3%
Income taxes Third party (profit)loss for the period	(4,303) (0,300)	(8.2%) (0.6%)	(3,796) (0,196)	(7.6%) (0.4%)	(0,507) (0,104)	13.4% 52.6%
Profit (loss) for the period	2,961	5.7%	1,517	3.0%	1,444	95.2%

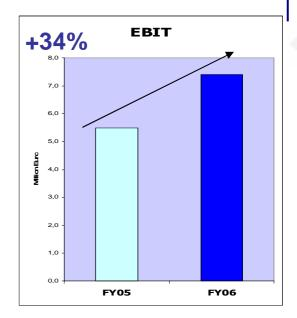
Net Consolidated Financial Position	at 31.12.2006	at 31.12.2005	Δ
	8,084	8,347	(3.3%)

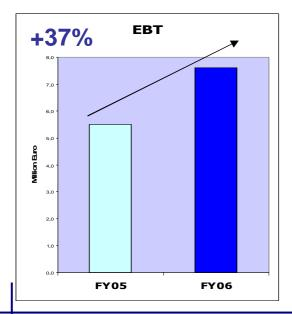


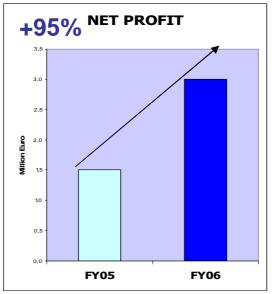
Financial results FY06

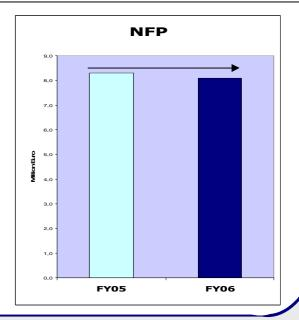






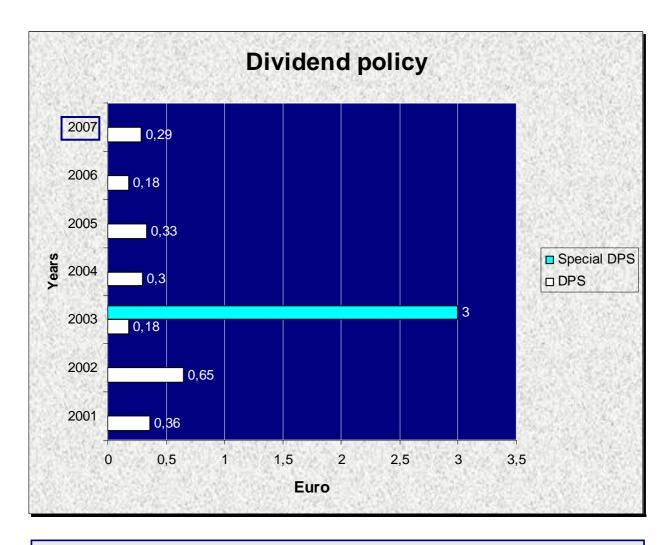








Dividend Policy



Coupon detach date: **14th May 2007**Dividend payment date: **17th May 2007**



Index

Overview of the Group

Financial results

Press Releases and News

Attachment



Strategies

Drivers

One off (2007 - 2008)

- MiFID (Markets in Financial Instruments Directive)
- System Integration

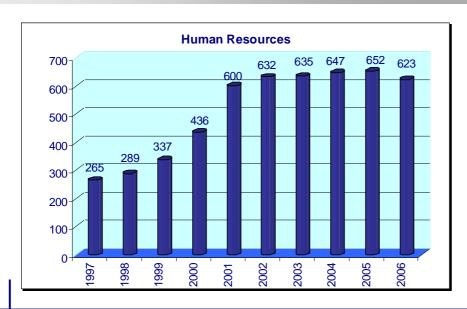
Structural (2007 – 2010)

- Xchanging
- Insurances
- New Customer

Other opportunities (2007 – 2010)

Local Tax Collection

Human Resources and R&D costs



- Variability of:
 - personnel expenses
 - services cost (external resources)
- R&D:
 - growth amortization of capitalized R&D costs
 - reduction of capitalized R&D costs



Revenues Expansion

Italian Customers

- New Customers
- New Services:
 - ⇒ Application Management
 - **⇒** Business Process Outsourcing

Cross Selling

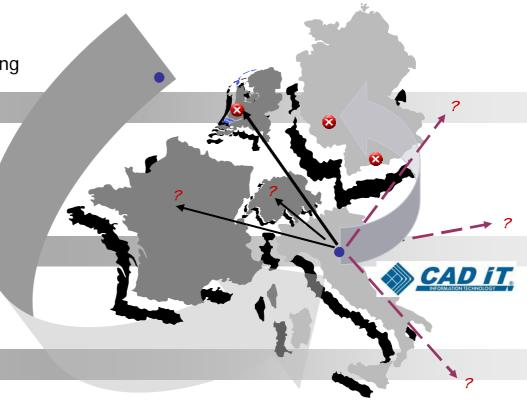
- MiFID
- IAC
- · Market abuse
- Enterprise Risk Management

Diversification

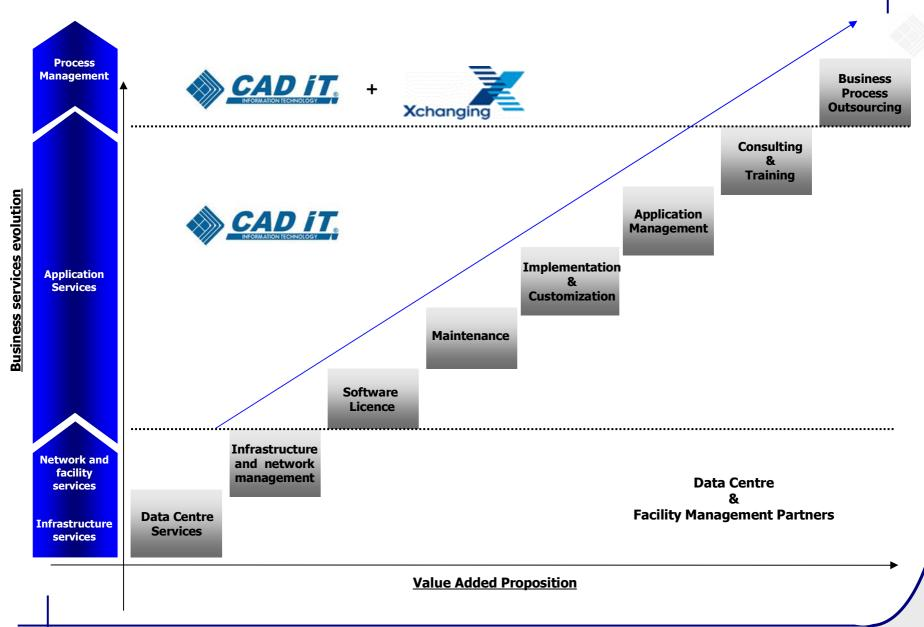
- Geographical Diversification
- Industry Diversification

Acquisitions

- 2001 (DQS, Smart Line)
- 2002 (Bit Groove, Elidata)
- 2004 (Datafox)



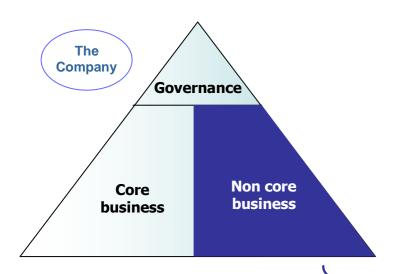
CAD IT presence...



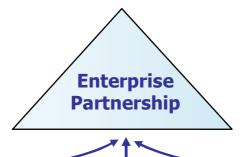


The Partnership

CAD IT and Xchanging partnering to achieve... ...a profitable commercial processing services company



- Guaranteed cost savings
- Service improvement assurance
- 50/50 share of upside
- Agreed Xchanging margin





- Cost Base
- Employees
- Functional Expertise
- Multi geographies
- Scale



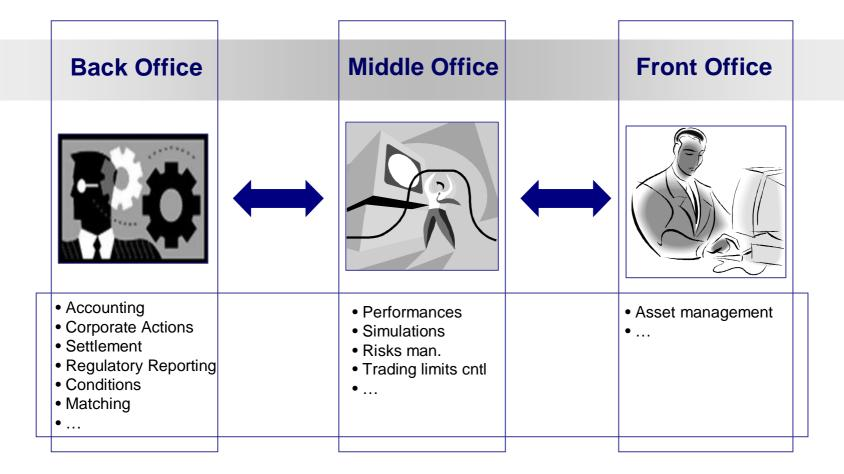
- Software
- Maintenance
- IT Services
- Application Management

- Investment
- Commercial Expertise
- Operational Performance Methodology
- 3rd party revenue



Press release 21st November 2006

CAD IT ENTERS THE FINANCIAL SOFTWARE AND SERVICES MARKET FOR INSURANCE



Index

Overview of the Group

Financial results

Strategies

Attachment



Press Releases and News

21st November 2006

CAD IT ENTERS THE FINANCIAL SOFTWARE AND SERVICES MARKET FOR INSURANCE

CAD IT has announced the signing of an agreement with an important Italian Insurance Group with the aim of selling a software package for integrated financial management.

The solution, aimed at Insurance Companies, will be marketed in Italy and abroad as of next spring.

5th February 2007

CAD IT & XCHANGING SIGN AN EXCLUSIVE INTERNATIONAL PARTNERING AGREEMENT

The partnering agreement reinforces the objectives of the original letter of intent, signed in November 2005, which comprised the following:

- CAD IT will be the preferred supplier of application solutions for the Xchanging Financial Services division. Xchanging will involve CAD IT in all international projects aimed at delivering software solutions for the financial services sector:
- · Xchanging and CAD IT will continue their analysis of the business potential of the Italian market for business process services. Xchanging will be CAD IT's preferred partner for business services in Italy.

18th April 2007

THE BANCA POPOLARE DELL'EMILIA ROMAGNA GROUP HAS CHOSEN TO IMPLEMEMENT THE NEW "LOCAL TAXES" PROCEDURE DEVELOPED BY CAD IT

CAD IT announces today the Banca Popolare dell'Emilia Romagna Group will be using its new software procedure to manage local taxes.

The solution developed by CAD IT will enable nominated bodies to carry out all operations regarding management of tributary and non tributary tax collection.



Overview of the Group

Financial results

Strategies

Press Releases and News

Attachment

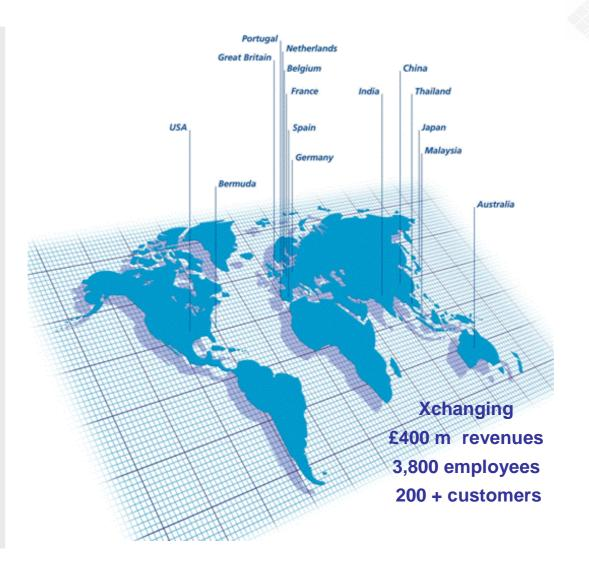


About Xchanging

Xchanging, based in London, is a leading business processing services company serving financial markets, insurance markets, manufacturing and retail alongside new international markets.

Xchanging delivers better service at lower cost from its customers' back-office functions such as: customer administration, HR, procurement, finance and accounting. Founded in 1999, the company is represented today with 3,800 employees in 14 countries. Xchanging handles back-office business processing on behalf of its customers.

Business processing is about seizing the opportunity to drive fundamental change within an organization by moving from managing resources to managing services.



CAD IT Performance 01/01/2007 - 04/05/2007





CAD IT Financial calendar 2007

Tuesday 15 May 2007

■ Board meeting: 1st Quarterly Report 2007

Tuesday 7 August 2007

■ Board meeting: 2nd Quarterly Report 2007

Tuesday 25 September 2007

Board meeting: Half Year Report 2007

Tuesday 13 November 2007

■ Board meeting: 3rd Quarterly Report 2007



Q&A

Investor Relations Office
Michele Zanella
Daniela Corona
tel. +39 045 82 11 236
investor@cadit.it



Disclaimer

This document has been prepared by CAD IT S.p.A. solely for use in presentations of the Group's strategies and financials.

The information contained herein has not been independently verified. No representation or warranty, express or implied, is made as to, and no reliance should be placed on, the fairness, accuracy, completeness or correctness of the information or opinions contained herein. Neither the company, its advisors or representatives shall have any liability whatsoever (in negligence or otherwise) for any loss howsoever arising from any use of this document or its contents or otherwise arising in connection with this document. The forward-looking information contained herein has been prepared on the basis of a number

of assumptions which may prove to be incorrect and, accordingly, actual results may vary.

This document does not constitute an offer or invitation to purchase or subscribe for any shares and no part of it shall form the basis of or be relied upon in connection with any contract or commitment whatsoever.

The information herein may not be reproduced or published in whole or in part, for any purpose, or distributed to any other party.

Acceptance of the present document automatically signifies recognition of the aforesaid constraints.

Tel. +39 045 82 11 236 Fax: +39 045 82 11 110 E-mail: <u>investor@cadit.it</u> (e-mail alert service)

> CAD IT S.p.A. Via Torricelli, 44/a 37136 - Verona Italy

Web site: www.cadit.it

